High Output MB Neodymium Transducer

KeyFeatures

- 100,5 dB SPL 1W / 1m average sensitivity
- 65 mm (2,5 in) Interleaved Sandwich Voice coil (ISV)
- 300 W AES power handling
- Single Demodulating Ring (SDR) for lower distortion
- Copper ring for lower intermodulation distortion
- External neodymium magnet assembly
- Weather protected cone and plates for outdoor usage
- Specially designed for compact two way systems

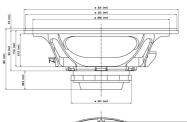
Description

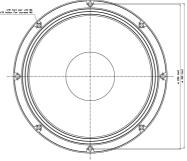
The 12NMB420 is a 12 inch neodymium mid-bass transducer designed for professional monitoring and sound reinforcement. At the heart of this speaker is a carefully engineered drive system, designed to assure linear, low-distortion output, high power capability and efficient heat transfer. The most extended bass, lowest distortion and best control is usually realized in properly designed vented enclosures. In such designs, the vent, or port, actually provides the lowest octave of output. The excursion of the 12NMB420 at these frequencies is much reduced compared to sealed enclosures, directly reducing harmonic distortion and the possibility of speaker bottoming. Typical vented enclosure sizes range from 40lit up with tunings from 50 to 60Hz. Low frequency equalization is suggested and normally added, in order to improve the bass output if the system will work without subwoofer. The recommended amplifier size ranges from 250 up to 500W. The onboard copper sleeve positioned in the gap and coupled with SDR (Single Demodulating Ring) results in optimum balance for reproducing instantaneous peaks on mid frequencies, reducing intermodulation distortion. The external magnet typology neodymium magnet assembly assures high flux concentration, low power compression and excellent heat exchange since the external magnet configuration is considerably more efficient than the traditional under - pole magnet topology. This allows to obtain high levels of force factor and power handling with a power to weight ratio at the upper level. The high quality paper cone has a smooth, curvilinear profile design that eliminates bell-mode resonances within the intended frequency range. This is carried by a specially treated and damped double triple-roll linen suspension designed to control excursion maintaining the piston action linearity. The 12NMB420 employs a 64mm Interleaved Sandwich Voice coil (ISV), in which a high strength fiberglass former carries windings on both the outer and inner surfaces to achieve a mass balanced coil, resulting in an extremely linear motor assembly with reduced tendency to eccentric behavior when driven hard.

Models

Model	Code	Information
022128N310	022128N310	8 Ohm









12NMB420

High Output MB Neodymium Transducer



General Specifications

Nominal Diameter	300mm (12 in)	
Rated Impedance	8 Ohm	
AES Power	300 W	
Program Power	450 W	
Peak Power	900 W	
Sensitivity	100,5 dB	
Frequency Range	55 ÷ 6000 Hz	
Power Compression @-10dB	0,9 dB	
Power Compression @-3dB	2,2 dB	
Power Compression @Full Power	2,9 dB	
Max Recomm. Frequency	2000 Hz	
Recomm. Enclosure Volume	50 ÷ 100 lt. (1,77÷ 3,53 cuft)	
Minimum Impedance	6,9 Ohm at 25°C	
Max Peak To Peak Excursion	22 mm (0,87 in)	
Voice Coil Diameter	65 mm (2,5 in)	
Voice Coil Winding Material	aluminum	
Suspension	Triple roll, Polycotton	
Cone	Curvilinear, Paper	

53 Hz 5,2 Ohm

3,6

0,3

0,28

13,9 Tm

0,2 mH

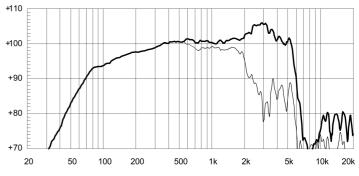
99 dB

105 lt. (3,71cuft)

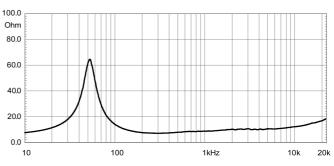
33,5 gr. (73,95 lb)

±4 mm (±0,16 in)

0,053 sq.mt. (82,15 sq.in.)



FREQUENCY RESPONSE CURVE OF 12NMB420 MADE ON 18 LIT. ENCLOSURE TUNED 60HZ IN FREE FIELD (4PI) ENVIRONMENT. ENCLOSURE CLOSES THE REAR OF THE DRIVER. THE THIN LINE REPRESENTS 45 DEG. OFF AXIS FREQUENCY RESPONSE



FREE AIR IMPEDANCE MAGNITUDE CURVE

Notes

1) AES power is determined according to AES2-1984 (r2003) standard

Ref. Efficiency 1W@1m (half space) Mounting information

Linear Mathematical Xmax

Thiele Small Parameters

Fs

Re

Sd

Qms

Qes

Ots

Vas Mms

BL

Le (1kHz)

Overall diameter	315 mm (12,40 in)	
N. of mounting holes and bolt	8	
Mounting holes diameter	7,15 mm (0,28 in)	
Bolt circle diameter	296-300 mm (11,65-11,8 in)	
Front mount baffle cutout ø	282 mm (11,10 in)	
Rear mount baffle cutout ø	282 mm (11,10 in)	
Total depth	127 mm (5,00 in)	
Flange and gasket thickness	11,5 mm (0,45 in)	
Net weight	2.8 kg (6.2 lb)	
Shipping weight	3.7 kg (8.15 lb)	
CardBoard Packaging dimensions	332 x 332 x 184 mm (13,07 x 13,07 x 7,24 in)	

2) Program power rating is measured in 50 lit enclosure tuned at 60 Hz using a 70 - 3000Hz band limited pink noise test signal with 50% duty cycle, applied for 2 hours.

3) The peak power rating represents the maximum permitted instantaneous peak power level over a maximum period of 10ms which will be withstood by the loudspeaker without damage.

4) Sensitivity represents the averaged value of acoustic output as measured on the forward central axis of cone, at distance 1m from the baffle panel, when connected to 2,83V sine wave test signal swept between 500Hz and 2500Hz with the test specimen mounted in the same enclosure as given for (1) above.

5) Frequency range is given as the band of frequencies delineated by the lower and upper limits



where the output level drops by 10 dB below the rated sensitivity in half space environment.

6) Power compression represents the loss of sensitivity for the specified power, measured from 100-1000 Hz, after a 5 min pink noise preconditioning test at the specified power.

7) Linear Math. Xmax is calculated as (Hvc-Hg)/2 + Hg/4 where Hvc is the coil depth and Hg is the gap depth.

