12ND930

LF Neodymium Transducer

KeyFeatures

- 98 dB SPL 1W / 1m average sensitivity
- 75 mm (3 in) Interleaved Sandwich Voice coil (ISV)
- 500 W AES power handling
- External neodymium magnet assembly
- Double Demodulating Rings (DDR) for lower distortion
- Humidity resistant cone
- Ideal for 2 way systems and compact high loading subwoofer applications

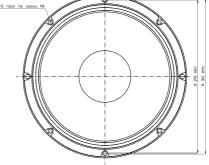
Description

The 12ND930 is a high power, high output, low frequency woofer meeting the most stringent requirements in high quality professional transducers. The high level of performance and sound quality have been achieved by exploiting the most advanced technologies available today. Thanks to its versatility, the 12ND930 can be used in two-way compact reflex enclosures with a 1.4" compression driver, in multi-way systems and in high loading sub woofers as small as 50 lt (compact reflex, band-pass and hornloaded configurations). The neodymium magnet assembly assures high flux concentration. low power compression and excellent heat exchange, since the external magnet configuration is considerably more efficient than traditional under-pole magnet topology. This results in high levels of force factor and power handling with an optimum power to weight ratio. The direct contact between the large heat sink and the basket, together with the magnetic structure, represents a fundamental improvement in thermal connection and heat dissipation. The result is increased power handling capabilities and lower power compression. The curvilinear cone profile, created with a special high strength wood pulp, has been designed to achieve the best possible linearity within its frequency range. The cone surround in linen material is highly resistant to aging and fatigue. The in-house developed cone treatment is a humidity repellent and significant dampens bell mode resonance. The 12ND930 employs our Interleaved Sandwich Voice coil (ISV) in which a high strength fiberfiberglas former carries windings on both the outer and inner surfaces to achieve a mass balanced coil. The final result is an extremely linear motor assembly with a reduced tendency for eccentric behavior when driven hard. The already low distortion and sound quality are further improved by Double Demodulating Rings (DDR), that flatten impedance and phase figures with a constant power transfer. A special coating applied to both the top and back plates makes the 12ND930 far more resistant to the corrosive effects of salts and oxidization.

Models

Model	Code	Info
022128N220	022128N220	8 Ohm
12ND930	12ND930	







General Specifications

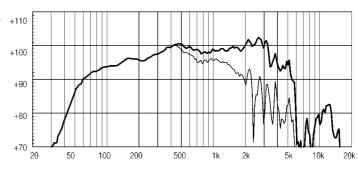
Nominal Diameter	300mm (12 in)
Rated Impedance	8 Ohm
AES Power	500W
Program Power	800W
Peak Power	1600W
Sensitivity	98dB
Frequency Range	46 - 4500 Hz
Power Compression @-10dB	0,9 dB
Power Compression @-3dB	2,2 dB
Power Compression @Full Power	3,1 dB
Max Recomm. Frequency	2000 Hz
Recomm. Enclosure Volume	30 - 100 lt. (1,06 - 3,53 cuft)
Minimum Impedance	6,4 Ohm at 25°C
Max Peak To Peak Excursion	30 mm (1,18 in)
Voice Coil Diameter	75 mm (3 in)
Voice Coil winding material	copper
Suspension	M-roll, Polycotton
Cone	Curvilinear, Treated Paper

Thiele Small Parameters

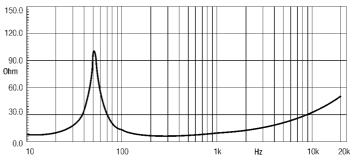
Fs	50 Hz
Re	5,5 Ohm
Sd	0,0531 sq.mt. (82,31 sq.in.)
Qms	5,64
Qes	0,218
Qts	0,21
Vas	70 lt. (2,47cuft)
Mms	57 gr. (0,13 lb)
BL	21,2 Tm
Linear Mathematical Xmax	± 6,5 mm (± 0,26 in)
Le (1kHz)	1,65 mH
Ref. Efficiency 1W@1m (half space)	98 dB

Mounting information

Overall diameter	315 mm (12,4 in)	
N. of mounting holes and bolt	8	
Mounting holes diameter	7,15 mm (0,28 in)	
Bolt circle diameter	296-300 mm (11,65-11,8 in)	
Front mount baffle cutout ø	282 mm (11,1 in)	
Rear mount baffle cutout ø	282 mm (11,1 in)	
Total depth	140 mm (5,52 in)	
Flange and gasket thickness	11,5 mm (0,45 in)	
Net weight	4 kg (8,83 lb)	
Shipping weight	5,1 kg (11,24 lb)	
Packaging Dimensions	5,1 kg (11,24 lb)	



FREQUENCY RESPONSE CURVE OF 12ND930 MADE ON 50 LIT. ENCLOSURE TUNED 60HZ IN FREE FIELD (4PI) ENVIRONMENT. ENCLOSURE CLOSES THE REAR OF THE DRIVER. THE THIN LINE REPRESENTS 45 DEG. OFF AXIS FREQUENCY RESPONSE.





Notes

 AES power is determined according to AES2-1984 (r2003) standard

 Program power rating is measured in 50 lit enclosure tuned at 60Hz using a 40-400Hz band limited pink noise test signal with 50% duty cycle, applied for 2 hours.

 The peak power rating represents the maximum permitted instantaneous peak power level over a maximum period of 10ms which will be withstood by the loudspeaker without damage.

4) Sensitivity represents the averaged value of acoustic output as measured on the forward central axis of cone, at distance 1m from the baffle panel, when connected to 2,83V sine wave test signal swept between 100Hz and 500Hz with the test specimen mounted in the same enclosure as given for (1) above.

5) Frequency range is given as the band of frequencies delineated by the lower and upper limits where the output level drops by 10 dB below the rated sensitivity in half space environment.

6) Power compression represents the loss of sensitivity for the specified power, measured from
50-500 Hz, after a 5 min pink noise preconditioning test at the specified power.

7) Linear Math. Xmax is calculated as (Hvc-Hg)/2 + Hg/4 where Hvc is the coil depth and Hg is the gap depth.

