## LF Ferrite Transducer

#### **KeyFeatures**

- 97 dB SPL 1W / 1m average sensitivity
- 75 mm (3 in) Interleaved Sandwich Voice coil (ISV)
- 1200 W program power handling
- Long excursion, linear travel suspension design
- Weather protected cone and plates for outdoor use
- Generous low frequency output make it suitable for 2-way systems and subwoofer applications

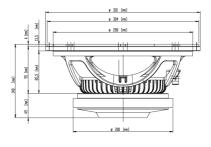
## Description

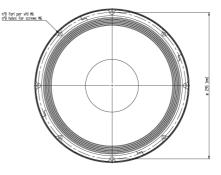
The 12W750 meets the specific market requirement for a loudspeaker which combines the excellent linearity, good efficiency and high power handling of the 15W750 model but in a 12 inch (300mm) chassis for use in more compact systems. It is primarily intended for application in compact reflex and band-pass enclosures but can also be used for horn loaded configurations. The curvilinear paper cone has been made from a special high strength woodpulp designed to achieve the best possible linearity within its intended frequency range and to control bell-mode resonances around the cone circumference. The cone is carried by an unusually deep profile, triple roll suspension made from a polycotton material which is more resistant to aging and fatigue than traditional cotton-based ones. The 75 mm (3 inch) diameter aluminum voice coil employs the Interleaved Sandwich Voice coil (ISV) technology, in which a high strength fiberglas former carries windings on both the outer and inner surfaces to achieve a mass balanced coil. This results in an extremely linear motor assembly with a reduced tendency for eccentric behavior when driven hard. The magnetic structure has been optimized using FEACAD resource to maximize the flux density in the voice coil gap. Voice coil cooling has been achieved by incorporating airways between the chassis back plate and the top plate of the magnet, allowing heated air from the voice coil and gap to be channeled away and dissipated by the chassis basket. Due to the increasing use of audio systems at outdoor events, the ability to perform in adverse weather conditions or in high-humidity areas is an essential feature of the 12W750. This has been achieved using an exclusive cone and magnet plate treatment process which increases resistance to corrosion and renders the cone water repellent.

#### Models

Model	Code	Information
0221289000	0221289000	8 Ohm







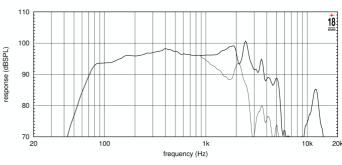


# 12W750

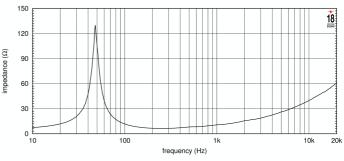
## LF Ferrite Transducer

#### **General Specifications**

Nominal Diameter	300 mm (12 in)	
Rated Impedance	8 Ohm	
AES Power	600 W	
Program Power	1200 W	
Peak Power	2500 W	
Sensitivity	97 dB	
Frequency Range	50 ÷ 4600 Hz	
Power Compression @-10dB	0,9 dB	
Power Compression @-3dB	2,8 dB	
Power Compression @Full Power	3,8 dB	
Max Recomm. Frequency	1800 Hz	
Recomm. Enclosure Volume	40 ÷ 90 lt. (1,41 ÷ 3,18 cuft)	
Minimum Impedance	6,4 Ohm at 25°C	
Max Peak To Peak Excursion	38 mm (1,50 in)	
Voice Coil Diameter	75 mm (3 in)	
Voice Coil Winding Material	aluminum	
Suspension	Triple Roll, Polycotton	
Cone	Curvilinear, water repellent high damping pulp	



FREQUENCY RESPONSE CURVE OF 12W750 MADE ON 50 LIT. ENCLOSURE TUNED 60HZ IN FREE FIELD (4PI) ENVIRONMENT. ENCLOSURE CLOSES THE REAR OF THE DRIVER. THE THIN LINE REPRESENTS 45 DEG. OFF AXIS FREQUENCY RESPONSE



## Thiele Small Parameters

Fs	49 Hz
Re	5,2 Ohm
Sd	0,0531 sq.mt. (82,31 sq.in.)
Qms	7,00
Qes	0,30
Qts	0,28
Vas	73 lt. (2,58 cuft)
Mms	57 gr. (0,13 lb)
BL	18 Tm
Linear Mathematical Xmax	± 8 mm (± 0,31 in)
Le (1kHz)	0,95 mH
Ref. Efficiency 1W@1m (half space)	96,6 dB

## Mounting information

Overall diameter	310 mm (12,2 in)	
N. of mounting holes and bolt	8	
Mounting holes diameter	5,90 mm (0,23 in)	
Bolt circle diameter	295 mm (11,61 in)	
Front mount baffle cutout ø	280 mm (11,02 in)	
Rear mount baffle cutout ø	280 mm (11,02 in)	
Total depth	148 mm (5,83 in)	
Flange and gasket thickness	13,5 mm (0,53 in)	
Net weight	7,5 kg (16,5 lb)	
Shipping weight	8,3 kg (18,26 lb)	
CardBoard Packaging dimensions	332 x 332 x 184 mm (13,07 x 13,07 x 7,24 in)	

#### Notes

1) AES power is determined according to AES2-1984 (r2003) standard

2) Program power rating is measured in 50 lit enclosure tuned 60Hz using a 40 - 400Hz band limited pink noise test signal with 50% duty cycle, applied for 2 hours.

3) The peak power rating represents the maximum permitted instantaneous peak power level over a maximum period of 10ms which will be withstood by the loudspeaker without damage.
 4) Sensitivity represents the averaged value of acoustic output as measured on the forward central axis of cone, at distance 1m from the baffle panel, when connected to 2,83V sine wave test signal swept between 100Hz and 500Hz with the test specimen mounted in the same enclosure as given for (1) above.

5) Frequency range is given as the band of frequencies delineated by the lower and upper limits where the output level drops by 10 dB below the rated sensitivity in half space environment.
6) Power compression represents the loss of sensitivity for the specified power, measured from 50-500 Hz, after a 5 min pink noise preconditioning test at the specified power.

7) Linear Math. Xmax is calculated as (Hvc-Hg)/2 + Hg/4 where Hvc is the coil depth and Hg is the gap depth.



FREE AIR IMPEDANCE MAGNITUDE CURVE