NSD1480N

HF Neodymium Driver

KeyFeatures

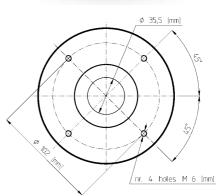
- 111 dB 1W / 1m average sensitivity
- 1,4 inch exit throat
- 3 inch voice coil diameter
- 200W program power handling
- Titanium Nitride Coated Dome
- True Piston Motion TiN coated titanium diaphragmHigh grade neodymium magnetic structure
- Excellent thermal exchange
- Description

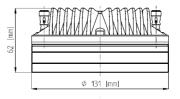
NSD1480N 1.4 inch exit, 3" voice coil neodymium compression driver has been designed for top quality sound systems application. A great innovation in the NSD1480N is the titanium nitride coated dome - so called TPM True Piston Motion technology - that dramatically improves stiffness with obvious benefits in transient and intermodulation distortion response. With its very high value of elasticity modulus (six times higher than titanium and two times higher than beryllium), nitride coated film is capable of doubling the titanium stiffness. The piston frequency range motion extends frequency by 25%, showing a predictable, ideal frequency response decay and avoiding top-end spurious resonances. The nitride-free ellipsoidal suspension shape has been designed to maintain constant titanium stiffness, assuring a 3rd harmonic distortion lower than 0.05% over the whole working frequency range. The titanium diaphragm is produced inhouse and has been developed to assure unmatched transient response. The diaphragm assembly is made joining the former directly to the titanium dome on its upper bend edge. In comparison with a usual straight former joint, the driver design assures extended frequency energy transfer for improved response linearity and unparallel reliability. This feature allows proper motion control of the dome in real working conditions. A proprietary treated Nomex former shows a 30% higher value of tensile elongation at a working operative temperature (200°C) when compared to Kapton. This proprietary former material is also suitable for use in higher moisture content environments. The NSD1480N powerful neodymium magnet assembly has been designed to obtain 22KGauss in the gap for major benefits in transient response. The motor structure, throughout the precisely coherent phase plug with 3 circumferential slots and copper ring on the pole piece, reduces inductance effect and distortion. Four top plate air ducts have been designed to act as a loading chamber for the diaphragm, implementing mid band distortion and response figures. The custom designed O-ring creates a tight seal between the plate and the cover assuring air chamber loading. Excellent heat dissipation and thermal exchange are guaranteed by the direct contact between the magnetic structure and the aluminum cover which gives a lower power compression value. A special treatment is applied to the magnet and the top and back plates of the magnetic structure making the driver more resistant to the corrosive effects of salts and oxidization.

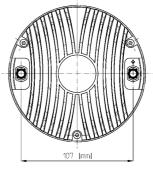
Models

Model	Code	Information
0422T8N610	0422T8N610	80hm
0422T6N610	0422T6N610	160hm









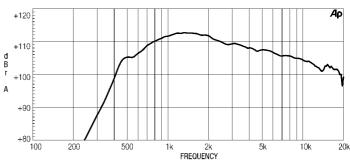


NSD1480N

HF Neodymium Driver

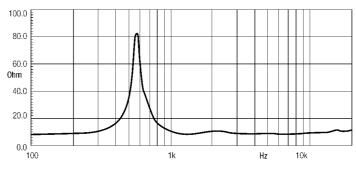
General Specifications

Throat Diameter	35,5 mm (1,4 in)	
Rated Impedance	8 Ohm	
DC Resistance	6,2 Ohm	
Minimum Impedance	8 Ohm at 3500 Hz	
Le (at 1kHz)	124 µH	
AES Power	100 W above 1,2 kHz	
Program Power	200 W above 1,2 kHz	
Sensitivity	111 dB	
Frequency Range	500 Hz ÷ 20 kHz	
Recomm. Xover Frequency	above 800 Hz (12 dB/octave)	
Diaphragm Material	TiN coated Titanium	
Voice Coil Diameter	75 mm (3 in)	
Voice Coil Winding Material	Edge-wound aluminum	
Magnet Material	Neodymium	
Flux Density	2,2 T	
BL Factor	15,5 N/A	
Polarity	Positive voltage on red terminal gives positive pressure in the throat	



NSD1480N MEASURED WITH 1W INPUT ON RATED IMPEDANCE AT 1 M DISTANCE ON AXIS FROM THE MOUTH OF XT1464 HORN

FREE AIR IMPEDANCE MAGNITUDE CURVE



Notes

1) AES power rating is tested with a pink noise input having a 6 dB crest factor for two hours duration within the specified range. Power calculated on minimum impedance. 2) Program power rating is defined as 3 dB greater than AES rating, and is a conservative expression of the transducer ability to handle music program material. 3) Sensitivity is measured on 1 W input on rated impedance at 1 m on axis from the mouth of XT1464 horn averaged between 1 kHz and 4 kHz.

Mounting information		
Overall diameter	131 mm (5,1 in)	
N. of mounting holes and bolt	4 M6 holes 90° at Ø102 mm (4 in)	
Bolt circle diameter	102mm (4 in)	
Total depth	62 mm (2,5 in)	
Net weight	3,1 Kg (6,98 lb)	
Shipping weight	3,3 Kg (7,25 lb)	
CardBoard Packaging dimensions	132x132x68 mm (5,2x5,2x2,7 in)	